Types C402, C421 & C427 in 2 and 3-Inch NPT Bodies

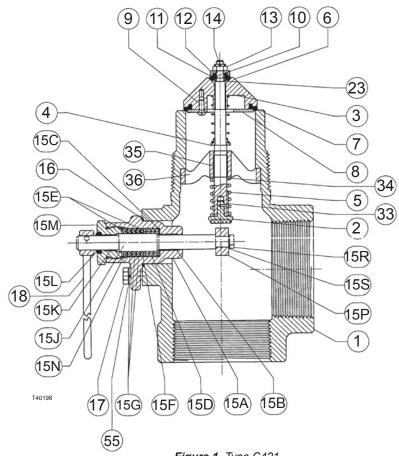


Figure 1. Type C421

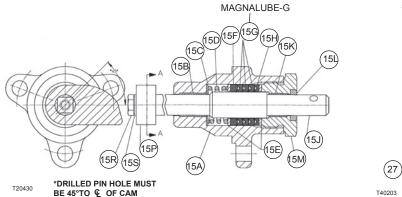


Figure 2. 2 and 3-Inch NPT Packing Gland Parts

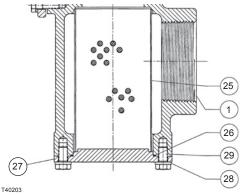


Figure 3. Type C402 Strainer Parts





MCK 1114 May 2005

Pa	rts List				Kev	Description	Part Number
	Gland and Packing AssemblyIncludes All Key				•	·	
	•	liblyill	iuues Aii	Rey	9	Screw (3 required)	1A954828992
	Number 15 Parts				10	Disc Retainer	T1154224102
	Completely Assembled				11*	Bleed Disc	T11543T0012
	2-Inch NPT Valves		-	Γ20377000A2	12	Disc Holder	T1154424102
	3-Inch NPT Valves		-	T20430000A2	13	Nut	GE04678T012
					14	Cotter Pin	T1241338992
	Panlacement Barta Kit				15	Gland Assembly	11211000002
	Replacement Parts Kit				10	2-Inch NPT Size	T20377000A2
	Includes Key Numbers 7, 11, 14, 15B, 15F,15G, 15H, 15K,					3-Inch NPT Size	T20430000A2
	16, 19, 23, 26, 35				15A	Gland	T2038022012
	2-Inch NPT Valves		F	RC40016T012	15B	Liner Bushing	T1154506992
	3-Inch NPT Valves		F	RC40024T012	15C	Washer	T1154625072
					15D	Spring	T1154737022
					15E	Washer (2 required)	T1154825072
Key	Description			Part Number	15F*	Male Adaptor	T1154901012
					15G*	Packing Ring (3 required)	T1155001012
1	Body				15H*	Female Adaptor	1H941601012
	2-Inch Ductile Iron Type C421-			T40195T0012	15J	Stub Shaft	111041001012
	3-Inch Ductile Iron Type C421-	-24		T80119T0012	100	2-Inch NPT Size	T2037835072
	2-Inch Steel Type C402-16			T8011122012		3-Inch NPT Size	T2043135072
	3-Inch Steel Type C402-24			T8012122012	15K*	Liner Bushing	T1155106992
	2-Inch Ductile Iron Type C427-			T40132T0012	15L	Rod Wiper	T1155206992
0	3-Inch Ductile Iron Type C427-	-24		T80089T0012	15M	Bonnet	T1155324102
2	Stem Assembly 2-Inch NPT Size			T11878000A2	15P	Cam	T1155521992
	3-Inch NPT Size			T11887000A2	15R	Cap Screw	1B848024052
2A	Stem			111007000A2	15S	Washer	1C225628982
211	2-Inch NPT Size			T1187935032	16*	O-Ring	T1155706562
	3-Inch NPT Size			T1177235032	17	Cap Screw (3 required)	T12499T0012
2B	Follower Assembly			T11880000A2	18	Lever	T1155919312
	Plug Holder			T1187135132	19*	Cotter Pin (Stub Shaft to Lever— Not Shown)	1H837128982
	Wear Plug			T1187201012	20	Nameplate (Not Shown)	Not Orderable
2C	Groove Pin			1J1560T0012	21	Drive Screw (2 required) (Not Shown)	1A368228982
3	Excess Flow Spring				22	Pipe Plug (Not Shown)	T13718T0012
		Half	Full		23*	Washer	T1188228982
	Closing Flow GPM Propane	Coupling	Coupling		25	Strainer	
	2-Inch NPT Size (Red)	100	60	T1188637022		2-Inch NPT Size C402-16	T1205538992
	(Yellow)	150	90	T1153537022		3-Inch NPT Size C402-24	T1205638992
	(Pink)	250	130	T1200537022	26*	O-Ring	
	3-Inch NPT Size (Yellow)	150	100	T1192537022		2-Inch NPT Size C402-16	T1205006562
	(Orange)	200	125	T1192437022		3-Inch NPT Size C402-24	T1205106562
	(Pink)	250	165	T1215237022	27	Bottom Flange	
	(Black)	400	235	T1177337022		2-Inch NPT Size C402-16	T1205424332
	(Cadmium)	500	325	T1226237022		3-Inch NPT Size C402-24	T2047924332
4	Spring Seat			T1153624102	28	Lockwasher (8 required)	T1022628982
5	Closing Spring			T1153737022	29	Cap Screw (8 required)	T1206335452
6	Disc Holder				30	Fusible Link	1J157443992
	2-Inch NPT Size			T20376T0012	33	Travel Stop	T1240838072
	3-Inch NPT Size			T2042924102	34	Washer	T1221236152
7*	Main Disc				35	Bushing	T1221306992
	2-Inch NPT Size			T1154003202	36	Guide	
0	3-Inch NPT Size			T1177403032		2-Inch NPT Size	T12918T0012
8	Disc Retainer			T44E440E070	F 0	3-Inch NPT Size	T12511T0012
	2-Inch NPT Size 3-Inch NPT Size			T1154125072 T1177525072	53	Instruction Manual	D450022T012
	O-ITICIT INF 1 SIZE			11111323012	55	Lock Washer (3 required)	1C2257K0012

^{*} Recommended Spare Part

Fisher and Fisher Regulators are marks owned by Fisher Controls International, LLC. The Emerson logo is a trademark and service mark of Emerson Electric Co. All other marks are the property of their respective owners.

The contents of this publication are presented for informational purposes only, and while every effort has been made to ensure their accuracy, they are not to be construed as warranties or guarantees, expressed or implied, regarding the products or services described herein or their use or applicability. We reserve the right to modify or improve the designs or specifications of such products at any time without notice.

Fisher does not assume responsibility for the selection, use or maintenance of any product. Responsibility for proper selection, use and maintenance of any Fisher product remains solely with the purchaser.

Emerson Process Management

Fisher Controls International, LLC.

P.O. Box 8004

McKinney, Texas 75070, USA Telephone: 1 (800) 588-5853 Telephone: 1 (469) 293-4201



